

Nom .....


Cycle 2

Prénom .....

# Livret d'activités de mai



# Colorie selon le code.






1. rose 2. marron 3. noir  
4. jaune 5. bleu 6. vert  
7. violet




# Colorie la bonne image.





1. abeille






2. poisson






3. oiseau



4. vache



5. rat



# Crée un graphique en comptant les éléments.



# Coloriage.



Colorie les cases selon  
le nombre demandé.



















Décris l'image.



---

---

---

---

---

---

---

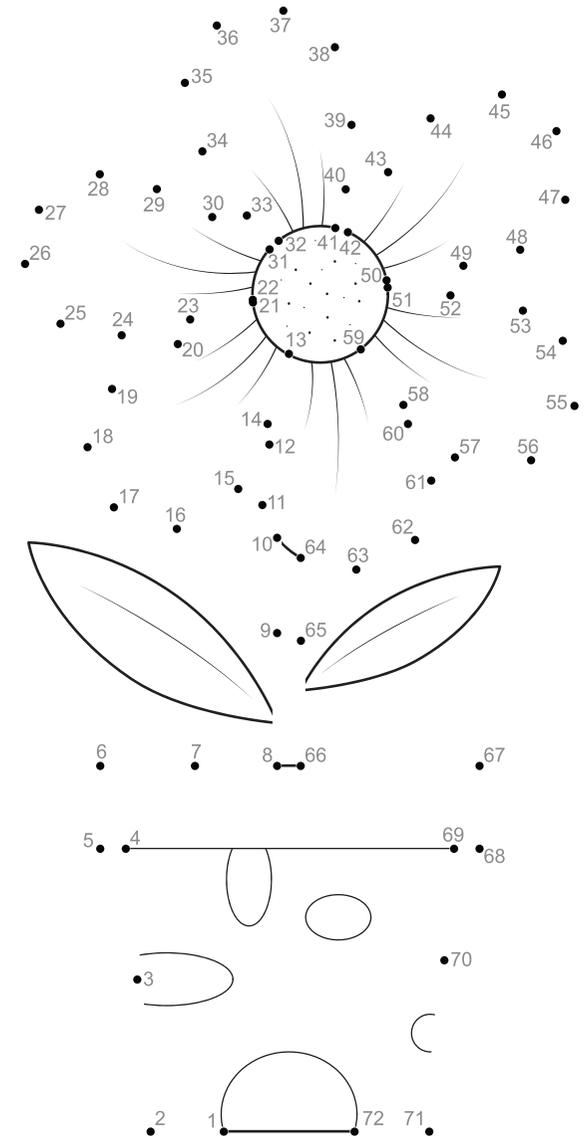
---



# Coloriage.



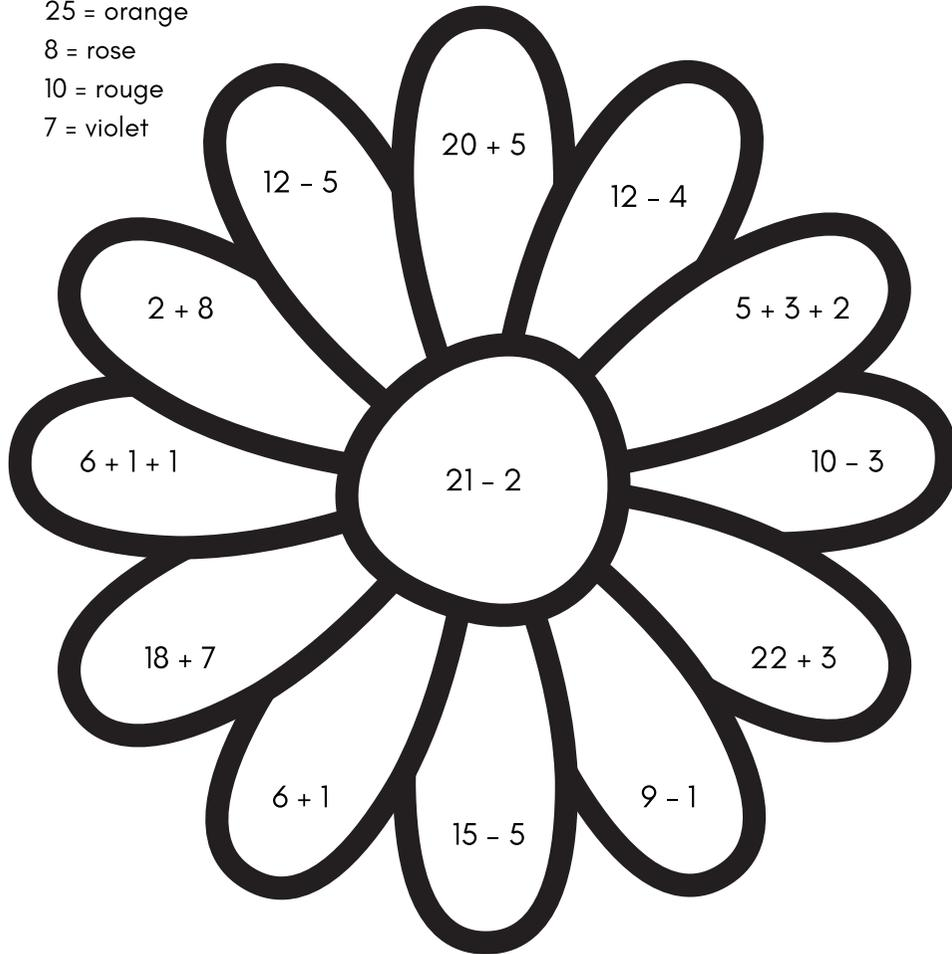
# Relie points à points.




# Colorie selon le code.



- 19 = jaune
- 25 = orange
- 8 = rose
- 10 = rouge
- 7 = violet



Colorie en jaune les coeurs pour les nombres pairs et en orange pour les nombres impairs.



# Trie les mots dans les bonnes catégories.



apiculteur    forêt    pot    fleuriste    râteau  
pelle    jardinier    parc    jardin    serre

## PERSONNES

## LIEUX

## OBJETS

---

---

---

---

---

---

---

---

---

---

---

---

---

---

---

# Entoure l'image demandée.



Je vois une tasse.



Je vois un bus.



Je vois un lapin.



Je vois un dé.



Je vois une fleur.



Je vois un oiseau.



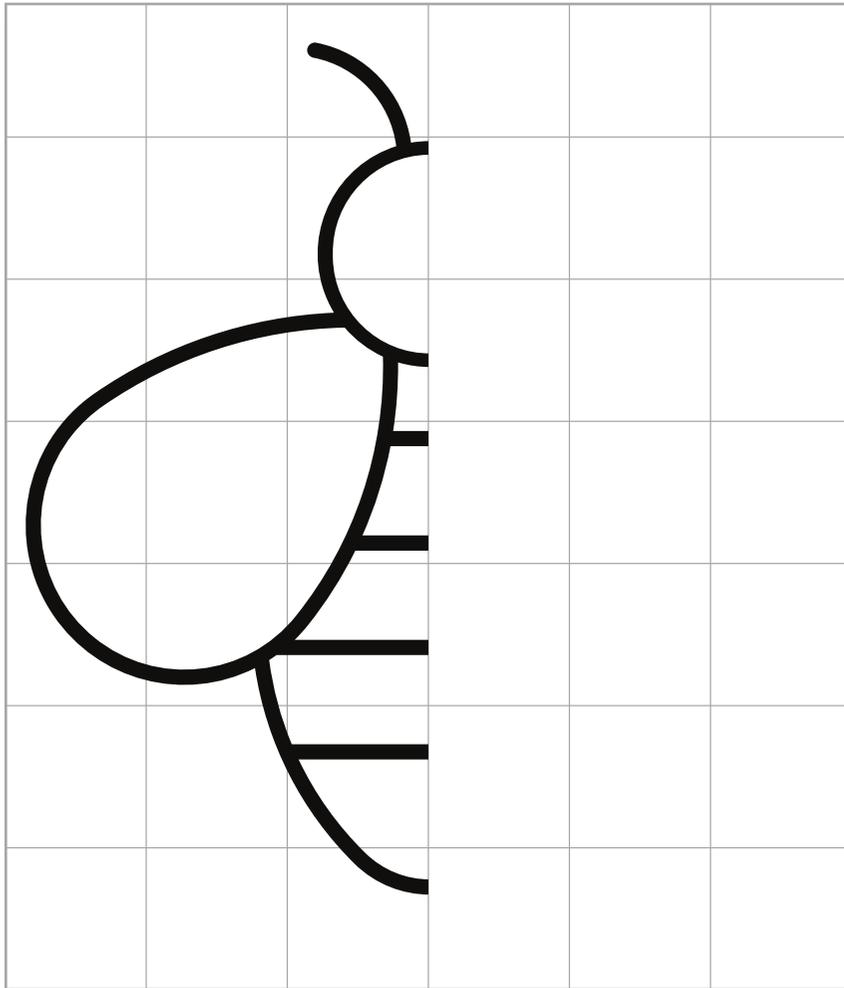
Je vois une poire.



Je vois un gâteau




# Complète le dessin.



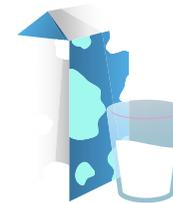
# Relie les images et écris le mot correspondant en dessous.



mouton - abeille - lait - poule - laine - miel - vache - oeuf



.....



.....

Colorie les cases selon  
le nombre demandé.



3


12


15


10


18


4

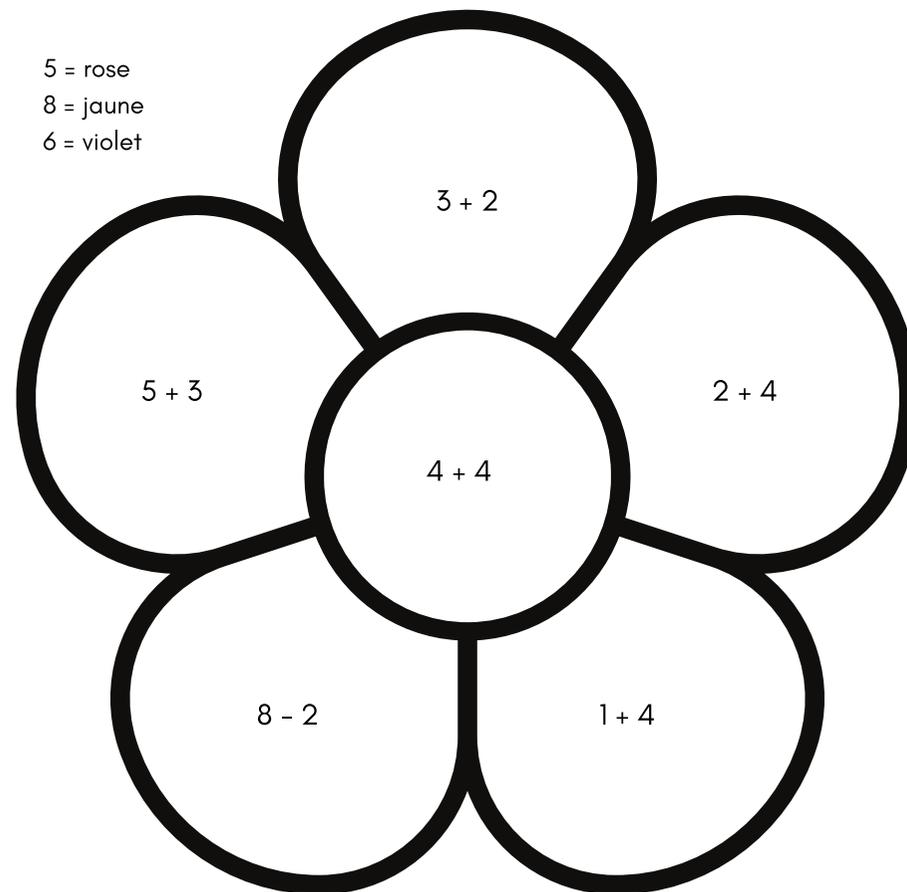

6


13

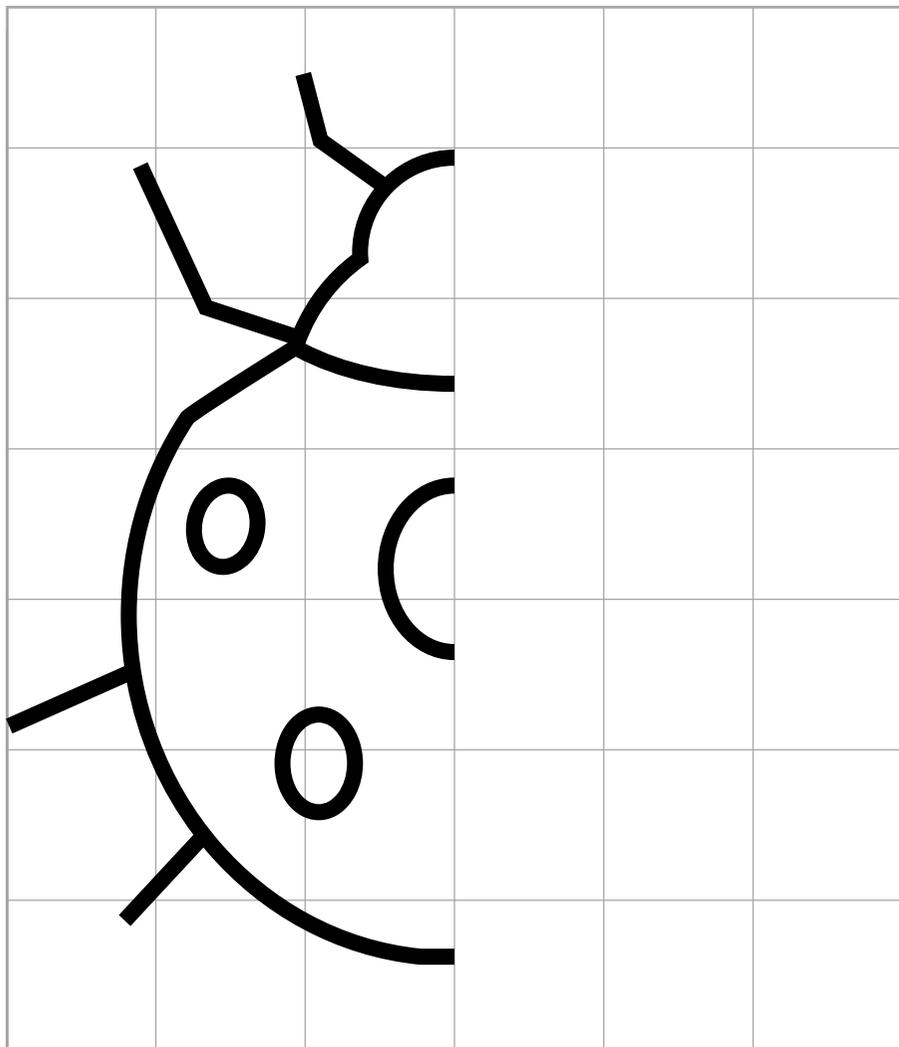

Colorie selon le code.



- 5 = rose
- 8 = jaune
- 6 = violet



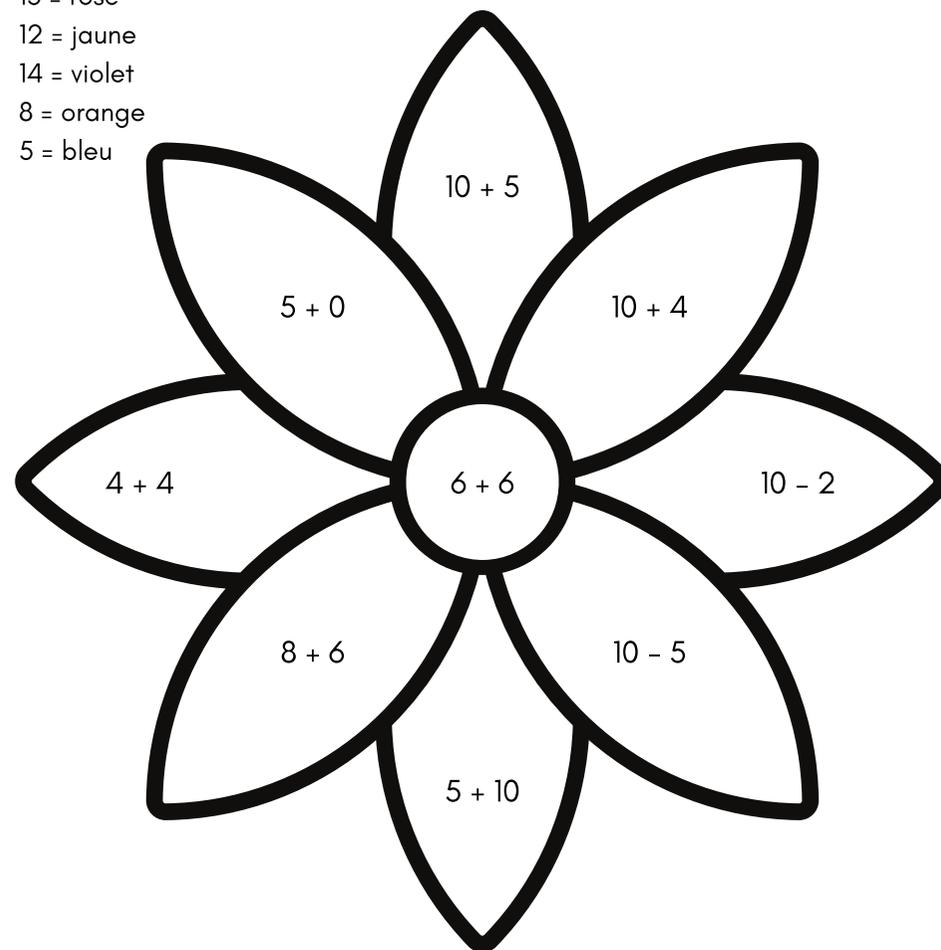
# Complète le dessin.




# Colorie selon le code.



- 15 = rose
- 12 = jaune
- 14 = violet
- 8 = orange
- 5 = bleu



# Coloriage.



# Complète les phrases avec le bon mot.



DROITE

SOUS

SUR


DANS



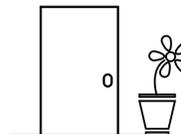
Le chapeau est \_\_\_\_\_ le chien.



Le poisson est \_\_\_\_\_ le bocal.



La souris est \_\_\_\_\_ la table.



La fleur est à \_\_\_\_\_ de la porte.

Trie les mots dans les bonnes catégories grammaticales.



papillon - jaune - abeille - rapide - voler - herbe  
jardiner - butiner - chapeau - planter - joli - vert

**NOMS**

**VERBES**

**ADJECTIFS**

Recopie les mots dans les bonnes colonnes.



-eille	-eil	-euil	-ille	yon
--------	------	-------	-------	-----













---

vieille	pareil	reveil	oreille	soleil
quille	abeille	fauteuil	corbeille	fille
merveille	rayon	grille	conseil	crayon

# Coloriage.




# Complète les calculs.




# Colorie selon le code.



1	2	3	4	5	6	7
blanc	jaune	bleu	marron	orange	vert	rose



# Compte combien le petit gnome a ramassé de fleurs.



Nombre de fleurs	<input type="text"/>
------------------	----------------------

# Trie les mots dans l'ordre alphabétique.

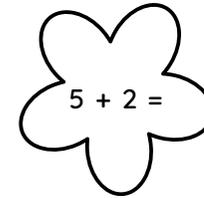


fleur	pluie	soleil	oiseau
herbe	tulipe	vert	papillon
arbre	bois	jardin	abeille

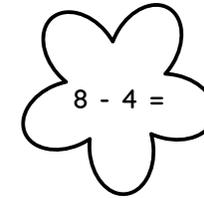
ABCDEFGHIJKLMNOPQRSTUVWXYZ

_____	_____
_____	_____
_____	_____
_____	_____
_____	_____
_____	_____

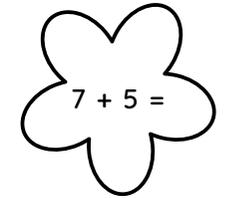
# Effectue les calculs.



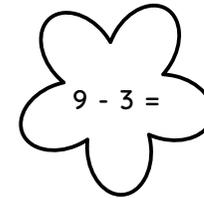
\_\_\_\_\_



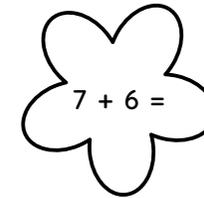
\_\_\_\_\_



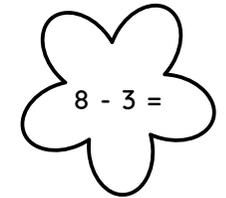
\_\_\_\_\_



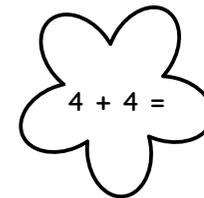
\_\_\_\_\_



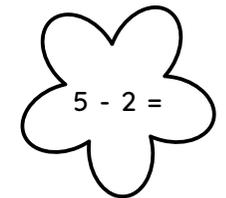

\_\_\_\_\_



\_\_\_\_\_




\_\_\_\_\_



\_\_\_\_\_

# Coloriage.




# Complète les mots.



CH \_ \_ \_



B \_ \_ TE



\_ \_ AT



ABE \_ \_ \_ \_



STY \_ \_



LI \_ \_ \_



OEU \_



CASQU \_ \_ \_ \_



CAR \_ \_